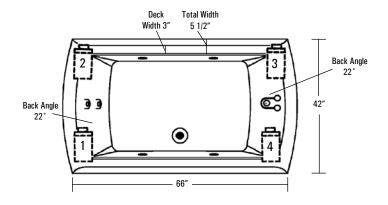
# RIVIERA MOTIF



### LUXURY SERIES MODEL # AI7242M / AI28AIR7242TO (Tub Only)



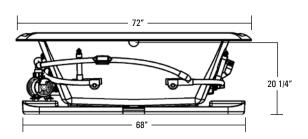


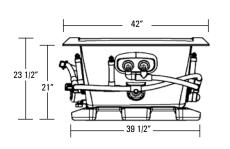


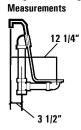












## **SPECIFICATIONS:**

#### **GENERAL SPECIFICATIONS:**

**Tub Size** 72" x 42" x 23 1/2"

183 cm x 107 cm x 60 cm **Bathing Well** 42" lona

26" wide

21 1/4" interior depth

Maximum Water Depth 17 1/2"

Shipping Weight 249 lbs. / 113 kg **Tub Weight Filled** 1060 lbs. / 481 kg 138 lbs. / 63 kg Tub Only Weight Weight w/Equipment 180 lbs. / 82 kg

106 gal. / 401 L Gallons to Overflow Gallons to Operate 1 bather: 87 gal. / 329 L

2 bathers: 68 gal. / 257 L

### **ELECTRICAL SPECIFICATIONS:**

1.75 HP; 12 AMP; 110V Pump 15 AMP; 110V, separate circuit Requirement

required protected w/ Class A GFCI

1.5 kW; 12.5 AMP; 110V **Optional Heater** 15 AMP; 110V, separate circuit Requirement

required protected w/ Class A GFCI

This unit is not recommended for shower installations.

# Fax-On-Demand **Document # 1071**



#### **STANDARD EQUIPMENT:**

#### 9 Hydrotherapy Jets including:

- 4 Full Size Pressure-Flo Hydrotherapy Jets
- 3 Recessed Rotary Massage Jets
- 2 StressEaz Neck & Shoulder Therapy Jets

#### **Aquatic Quality Features:**

- 1.75 HP Run-Dry Pump with 20-Minute Timer
- Bath-Side On/Off Electronic Button
- "Quiet Pad" Anti-Vibration Pump Mount for Quiet Pump Operation
- Slip Resistant Floor
- Pre-leveled ABS Support Base
- Heat-bent Rigid PVC Piping for Optimum Sanitary Conditions
- Durable, Easy to Clean, Lucite® Cast Acrylic Surface
- Available in 8 Standard No-Charge Colors

#### **UL & IAPMO Listed, Factory Tested**

**Limited Lifetime Warranty** 

# **Rough-In Plumbing**

#### **OPTIONAL EQUIPMENT:**

- Chromatherapy LED Lighting
- Comfort Pillow Oval or Rectangle
- Jet Finish
- Chrome, Polished Brass, Gold, Polished Nickel or Satin Nickel
- Bolt-On Grab Bar
  - White, Biscuit, Chrome, Polished Brass, Gold, Polished Nickel, Satin Nickel or Oil Rubbed Bronze
- . 1.5 kW Inline Maintenance Heater
- · Lift & Turn Waste and Overflow
  - Chrome, Polished Brass, Gold, Polished Nickel, Satin Nickel or Oil Rubbed Bronze
- · Cable Drive Waste and Overflow
  - Chrome, Polished Brass, Gold, Polished Nickel, Satin Nickel, Oil Rubbed Bronze or Color Matched (Bone, White and Biscuit Only)
- Hand Held Jet Chrome or Polished Brass
- 2 HP, 3-Speed Run-Dry Pump Upgrade
- **Optional Pump Location**
- Remote Pump Location
- **Premium Colors**

All acrylic colors featured by Aquatic match the industry's leading fixture manufacturers.